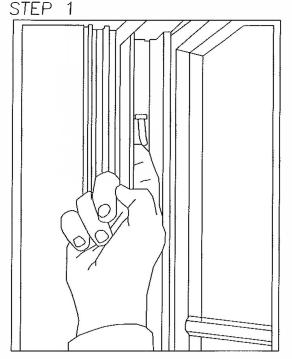
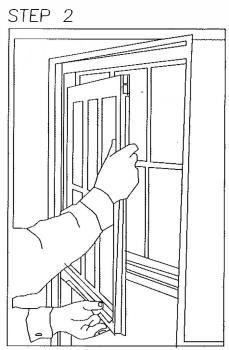
K200 Single Hung - Balancer Removal Instructions

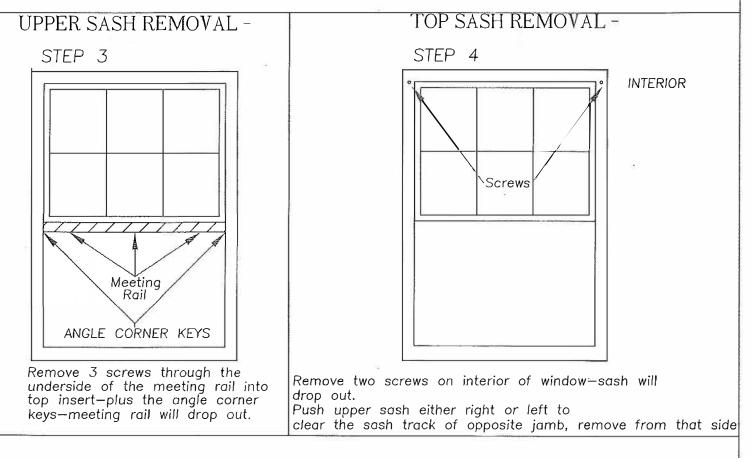


SIDE-LOADING SASH

Flip out take-out clip located on both the right and left sides of the sash track, near the top of the window. Raise the sash over the take-out clips.



Push the sash to the side into either the right or left sash track of the jamb. allowing the other side of the sash to clear the sash track of the opposite jamb. Remove the sash from that side.



STEP 5 - To reassemble the window simply reverse steps 1 through 5