

BRIGHTON

R-50 5 15/16" Frame Depth Sliding Door (Narrow Rail)

Brighton

BRIGHTON SERIES SLIDING DOOR (NARROW RAIL)

The Quaker Brighton Series Narrow Rail Sliding door is ideal for a variety of applications including - Energy Efficient, Apartments and Assisted Living.

FEATURES

- ♦ Commercial Framing System
 - 5 15/16' main frame (4 9/16" fin to interior)
- ◊ Enhanced Design
 - Solid extruded aluminum clad exterior framing: 0.078" metal thickness
 - Radiatta pine interior
 - Extended drip cap for water infiltration protection
 - Fiberglass sill
 - Dual-seal frame weather-strip at panel face and edge
 - Nailing fin
- ◊ Glazing
 - 3/4" insulated glass
 - Low-E with argon gas
- ♦ Hardware
 - Heavy-duty ball-bearing rollers make operation easy and smooth
 - Truth Signature Hardware with safe locking system
- ◊ Screen
 - Extruded aluminum screen frame with BetterVue[™] mesh

BENEFITS

- The capacity to match exterior colors for unique project facades
- ♦ The capacity to match interior colors for unique decor
- The ability to facilitate custom sizes for taller and wider door openings

OPTIONS

- ◊ Available Configurations
 - Fixed-Active
 - Active-Fixed
 - Fixed-Active-Active-Fixed
 - Sidelites
 - Transoms
 - Muntin Choices
 - Internal, wood removable or simulated divided lites available
- ◊ Screen

 \Diamond

- Extruded aluminum screen frame with aluminum wire mesh
- Extruded aluminum screen frame with sunscreen mesh
- Extruded aluminum screen frame with stainless steel 0.009" thickness mesh
- ◊ Glazing
 - Capillary tubes
 - Wide variety of glazing, tinting and thickness options
- ♦ Panning & Trim Choices
 - Wide variety of trim available
- ♦ Mulling
 - Wide variety of structural mulls

PERFORMANCE

Structural & Thermal (test reports or thermal simulations available upon request)

Model	Brighton Narrow Rail Sliding Door
	Active-Fixed
AAMA/WDMA/CSA 101/I.S.2/A440-08 Rating	R-50
Structural Load P.S.F.	
Air at 50 MPH (cfm/ft ²)	
Water (No Penetration) P.S.F.	
U-Value (with EnergyMax Glazing Package)	0.25
SHGC (with EnergyMax Glazing Package)	0.21
Test size	

Our products are tested to the standards of and certified by the American Architectural Manufacturer's Association, the National Fenestration Rating Council and the Window & Door Manufacturers Association.







ARCHITECTURAL PAINT COATINGS AND FINISHES

& Baked on powder coat finish meets ANSA/AAMA 2604 specs and is available in unlimited colors



* Printed colors shown here may not accurately depict actual painted colors. Color samples are available upon request.

INTERIOR FINISHES

- ◊ Standard interior is Natural Pine wood
- Interior painted finish is available in Pre-Finished white or Pre-Finished black. Custom painted colors available
- ♦ Pre-primed interior is an option









Freeburg, MO

1-800-347-0438

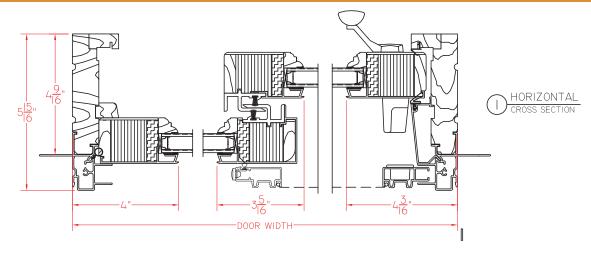


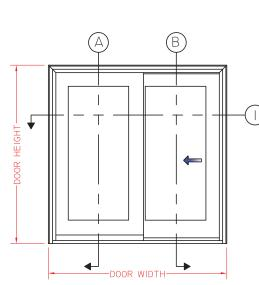
BRIGHTON

R-50 5 15/16" Frame Depth Sliding Door (Narrow Rail)

Brighton

BRIGHTON SERIES SLIDING DOOR (2-PANEL NARROW RAIL)

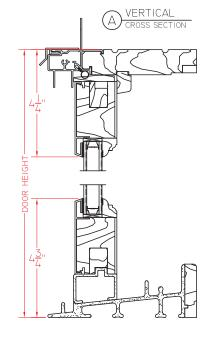


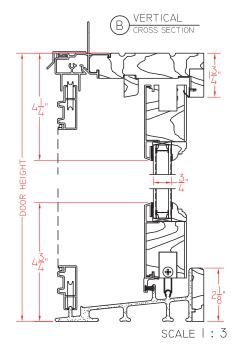


ELEVATION SCALE 3/4" = I'-0"

Our products are tested to the standards of and certified by

the American Architectural Manufacturer's Association, the National Fenestration Rating Council and the Window & Door Manufacturers Association.







www.QuakerCommercialWindows.com

WDMA

MBER

Е

Μ

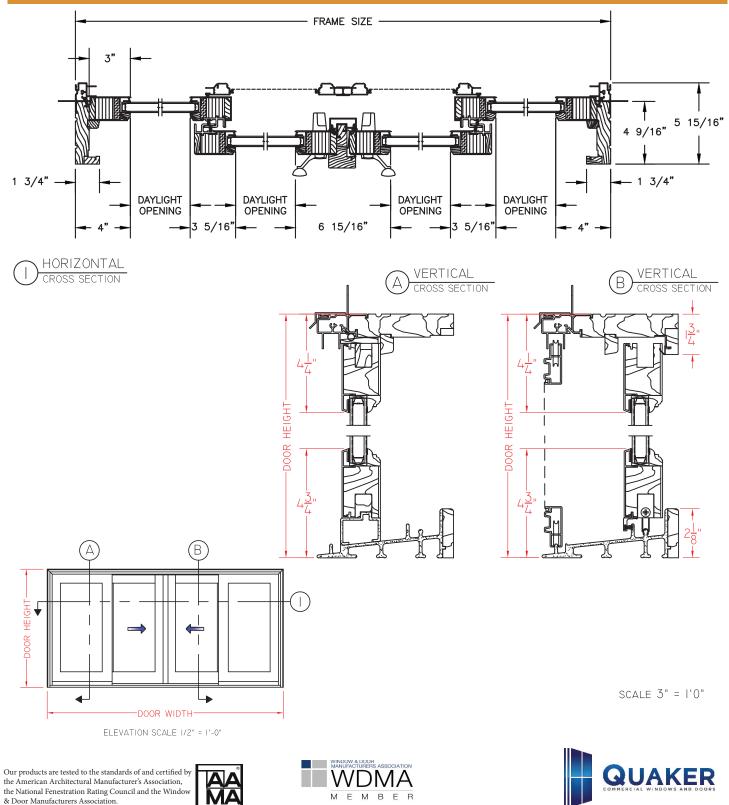
Freeburg, MO

01/2019 - V4



BRIGHTON BRIGHTON R-50 5 15/16" Frame Depth Sliding Door (Narrow Rail)

BRIGHTON SERIES SLIDING DOOR (4-PANEL NARROW RAIL)



www.QuakerCommercialWindows.com

Freeburg, MO

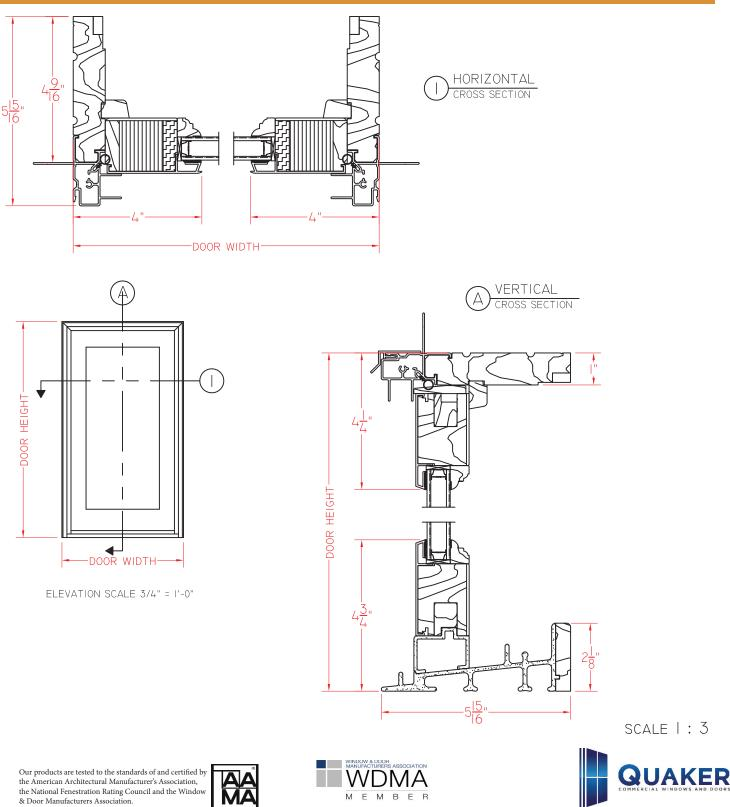


BRIGHTON

R-50 5 15/16" Frame Depth Sliding Door (Narrow Rail)

Brighton

BRIGHTON SERIES SLIDING DOOR (SIDELITE NARROW RAIL)



01/2019 - V4

www.QuakerCommercialWindows.com